
Extended Range Proximity Sensor



Note: The product images shown may change over time as products are updated.

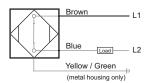
Part Number ECP2-1816A-B2L2

Features

Inductive Proximity Sensors are used in a wide variety of manufacturing operations where a metal target needs to be sensed. HTM Sensors inductive proximity sensors have a Lifetime Warranty, a CSA or UL approval, and a huge inventory for sameday shipping. For tougher applications where the sensors need more range to stay out of harm's way, or to withstand high temperatures, weld spatter, chemical exposure, oil or other rough environments, HTM Sensors has the widest range of proximity sensors on the market.

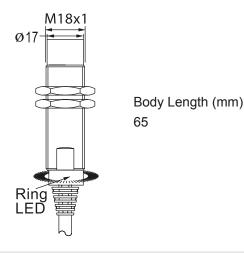
Connection

Normally Closed





Dimensions



	_		_
Tec	٠hn	ical	Data
	,,,,,	IOUI	Dutu

Body Style	Cylindrical	
Sensor Housing Material	PBT Plastic	
Sensor Face Material	PBT Plastic	
Mounting Style	Unshielded	
Diameter	18 mm Threaded	
Sensing Range:	16 mm range	
Output Type:	AC Output	
Output Function	Normally Closed Output	
Connection	Pre-Two Wired Cable Connect	
Connector Type	Cable	
Operating Voltage	20-250 VAC	
Switching Frequency	<25 Hz	
Operating Temperature	-25 °C – +70 °C	
Current Consumption	<1.8 mA	
IP Rating:	IP68	
EMC Rating	RFI>3V/m / EFT>1kV / ESD>4Kv (contact)	
Shock Rating:	IEC 60497-5-2 Part 7.4.1&7.4.2	
Short Circuit Protected	NO	
Reverse Polarity Protected	NO	
Max Current	400 mA	
Leakage Current	<1.8 mA	
Surge Current	5 A (20 ms)	
Response Time	10 ms/10 ms	
Hysteresis	<15%(Sr)	
Overload Trip Point	-	
Weld Field Immune	No	
Weld Spatter Resistant	No	
Body Length (mm)	65	



In the USA: 1889 Maryland Ave., Niagara Falls, NY 14305 In Canada: 3419 Mainway, Burlington, ON L7M 1A9 Toll Free: 1-800-644-1756 • Fax: 888-283-2127 service@htmsensors.com