
Extended Range MetalHead™ Proximity Sensor



Note: The product images shown may change over time as products are updated.

Part Number

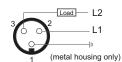
ECS2-3025A-AZL3

Features

Inductive Proximity Sensors are used in a wide variety of manufacturing operations where a metal target needs to be sensed. HTM Sensors inductive proximity sensors have a Lifetime Warranty, a CSA or UL approval, and a huge inventory for sameday shipping. For tougher applications where the sensors need more range to stay out of harm's way, or to withstand high temperatures, weld spatter, chemical exposure, oil or other rough environments, HTM Sensors has the widest range of proximity sensors on the market.

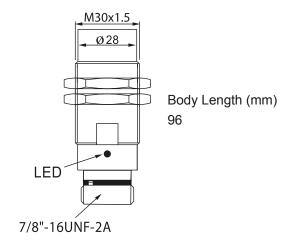
Connection

- 1 Yellow / Green
- 2 Black 3 - White





Dimensions



Te	- 1-	:		ır	\ _ :	4_
	rn	nı	ra		1	га

	recillical Data				
	Body Style	Cylindrical			
	Sensor Housing Material	Stainless Steel SUS303			
	Sensor Face Material	1-Piece Stainless Steel			
	Mounting Style	Unshielded			
	Diameter	30 mm Threaded			
	Sensing Range:	25 mm Range			
	Output Type:	AC Output			
	Output Function	Normally Open Output			
	Connection	3-Pin Connector			
	Connector Type	Mini Quick-Connect			
	Operating Voltage	20-250 VAC			
	Switching Frequency	<25 Hz			
	Operating Temperature	-25 °C – +70 °C			
	Current Consumption	<1.8 mA			
	IP Rating:	IP68			
	EMC Rating	RFI>3V/m / EFT>1kV / ESD>4Kv (contact)			
	Shock Rating:	IEC 60497-5-2 Part 7.4.1&7.4.2			
	Short Circuit Protected	NO			
	Reverse Polarity Protected	NO			
	Max Current	400 mA			
	Leakage Current	<1.8 mA			
	Surge Current	5 A (20 ms)			
	Response Time	10 ms/10 ms			
	Hysteresis	<15%(Sr)			
	Overload Trip Point	-			
	Weld Field Immune	No			
	Weld Spatter Resistant	No			
	Body Length (mm)	96			

