
Extended Range MetalHead™ Proximity Sensor



Note: The product images shown may change over time as products are updated.

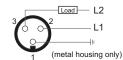
Part Number ECS2-3025A-BZL3-PTFE-100C

Features

Inductive Proximity Sensors are used in a wide variety of manufacturing operations where a metal target needs to be sensed. HTM Sensors inductive proximity sensors have a Lifetime Warranty, a CSA or UL approval, and a huge inventory for sameday shipping. For tougher applications where the sensors need more range to stay out of harm's way, or to withstand high temperatures, weld spatter, chemical exposure, oil or other rough environments, HTM Sensors has the widest range of proximity sensors on the market.

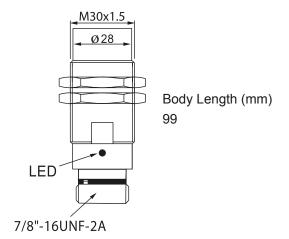
Connection

- 1 Yellow / Green
- 2 Black 3 - White





Dimensions



T		 l Data
101	חחי	I I ISTS

Body Style	Cylindrical	
Sensor Housing Material	Stainless Steel SUS303	
Sensor Face Material	1-Piece Stainless Steel	
Mounting Style	Unshielded	
Diameter	30 mm Threaded	
Sensing Range:	25 mm Range	
Output Type:	AC Output	
Output Function	Normally Closed Output	
Connection	3-Pin Connector	
Connector Type	Mini Quick-Connect	
Operating Voltage	20-250 VAC	
Switching Frequency	<25 Hz	
Operating Temperature	-20 °C - +100 °C	
Current Consumption	<1.8 mA	
IP Rating:	IP68	
EMC Rating	RFI>3V/m / EFT>1kV / ESD>4Kv (contact)	
Shock Rating:	IEC 60497-5-2 Part 7.4.1&7.4.2	
Short Circuit Protected	NO	
Reverse Polarity Protected	NO	
Max Current	400 mA	
Leakage Current	<1.8 mA	
Surge Current	5 A (20 ms)	
Response Time	10 ms/10 ms	
Hysteresis	<15%(Sr)	
Overload Trip Point	-	
Weld Field Immune	No	
Weld Spatter Resistant	Yes - SpatterGuard™ Coated	
Body Length (mm)	99	

