
Extended Range MetalHead™ Proximity Sensor



Note: The product images shown may change over time as products are updated.

Part Number ECS2-3025C-BRU4-PTFE-100C

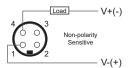
Features

Inductive Proximity Sensors are used in a wide variety of manufacturing operations where a metal target needs to be sensed. HTM Sensors inductive proximity sensors have a Lifetime Warranty, a CSA or UL approval, and a huge inventory for sameday shipping. For tougher applications where the sensors need more range to stay out of harm's way, or to withstand high temperatures, weld spatter, chemical exposure, oil or other rough environments, HTM Sensors has the widest range of proximity sensors on the market.

Connection

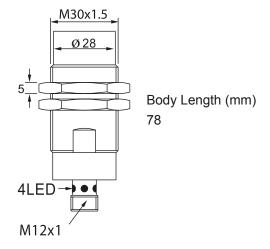
- 1 Brown
- 2 Not Used











-	\sim	h	-	п	ca		+^

Body Style	Cylindrical					
Sensor Housing Material	Stainless Steel SUS303					
Sensor Face Material	1-Piece Stainless Steel					
Mounting Style	Unshielded					
Diameter	30 mm Threaded					
Sensing Range:	25 mm Range					
Output Type:	DC 2-Wire Output					
Output Function	Normally Closed Output					
Connection	4-Pin Connector					
Connector Type	M12x1 Quick-Connect					
Operating Voltage	10-60 VDC					
Switching Frequency	100 Hz					
Operating Temperature	-20 °C - +100 °C					
Current Consumption	-					
IP Rating:	IP68					
EMC Rating	RFI>3V/m / EFT>1kV / ESD>4Kv (contact)					
Shock Rating:	IEC 60497-5-2 Part 7.4.1&7.4.2					
Short Circuit Protected	Yes					
Reverse Polarity Protected	Yes					
Max Current	100 mA					
Leakage Current	<0.8 mA					
Surge Current	-					
Response Time	1 ms/1 ms					
Hysteresis	<15%(Sr)					
Overload Trip Point	>120 mA					
Weld Field Immune	No					
Weld Spatter Resistant	Yes - SpatterGuard™ Coated					
Body Length (mm)	78					

