
Inductive Metal Face Proximity Sensor



Note: The product images shown may change over time as products are updated.

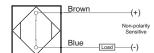
Part Number FCS1-1805C-B2U2

Features

Inductive Proximity Sensors are used in a wide variety of manufacturing operations where a metal target needs to be sensed. HTM Sensors inductive proximity sensors have a Lifetime Warranty, a CSA or UL approval, and a huge inventory for sameday shipping. For tougher applications where the sensors need more range to stay out of harm's way, or to withstand high temperatures, weld spatter, chemical exposure, oil or other rough environments, HTM Sensors has the widest range of proximity sensors on the market.

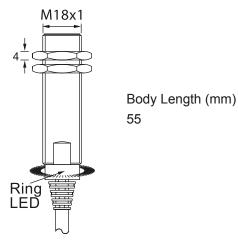
Connection

Normally Closed





Dimensions



		_ =		 - 1 -
-	cn	nı	\sim)ata

Body Style	Cylindrical			
Sensor Housing Material	Stainless Steel SUS303			
Sensor Face Material	1-Piece Stainless Steel			
Mounting Style	Shielded			
Diameter	18 mm Threaded			
Sensing Range:	5 mm Range			
Output Type:	DC 2-Wire Output			
Output Function	Normally Closed Output			
Connection	Pre-Two Wired Cable Connect			
Connector Type	Cable			
Operating Voltage	10-60 VDC			
Switching Frequency	2 KHz			
Operating Temperature	-25 °C – +70 °C			
Current Consumption	-			
IP Rating:	IP68			
EMC Rating	RFI>3V/m / EFT>1kV / ESD>4Kv (contact)			
Shock Rating:	IEC 60497-5-2 Part 7.4.1&7.4.2			
Short Circuit Protected	Yes			
Reverse Polarity Protected	Yes			
Max Current	100 mA			
Leakage Current	<0.8 mA			
Surge Current	-			
Response Time	0.1 ms/0.1 ms			
Hysteresis	<15%(Sr)			
Overload Trip Point	>120 mA			
Weld Field Immune	No			
Weld Spatter Resistant	No			
Body Length (mm)	55			

