
## **Inductive Metal Face Proximity Sensor**



Note: The product images shown may change over time as products are updated.

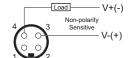
# Part Number FCS2-3015C-ARU4-NFE

#### **Features**

Inductive Proximity Sensors are used in a wide variety of manufacturing operations where a metal target needs to be sensed. HTM Sensors inductive proximity sensors have a Lifetime Warranty, a CSA or UL approval, and a huge inventory for sameday shipping. For tougher applications where the sensors need more range to stay out of harm's way, or to withstand high temperatures, weld spatter, chemical exposure, oil or other rough environments, HTM Sensors has the widest range of proximity sensors on the market.

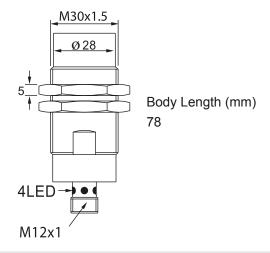
#### Connection

- 1 Not Used
- 2 Not Used
- 3 Blue 4 - Black





### **Dimensions**



<b>T</b> 1		1	Data
	nnı	COL	III

Body Style	Cylindrical	
Sensor Housing Material	Stainless Steel SUS303	
Sensor Face Material	1-Piece Stainless Steel	
Mounting Style	Unshielded	
Diameter	30 mm Threaded	
Sensing Range:	15 mm range	
Output Type:	DC 2-Wire Output	
Output Function	Normally Open Output	
Connection	4-Pin Connector	
Connector Type	M12x1 Quick-Connect	
Operating Voltage	10-60 VDC	
Switching Frequency	150 Hz	
Operating Temperature	-25 °C – +70 °C	
Current Consumption	-	
IP Rating:	IP68	
EMC Rating	RFI>3V/m / EFT>1kV / ESD>4Kv (contact)	
Shock Rating:	IEC 60497-5-2 Part 7.4.1&7.4.2	
Short Circuit Protected	Yes	
Reverse Polarity Protected	Yes	
Max Current	100 mA	
Leakage Current	<0.8 mA	
Surge Current	-	
Response Time	1 ms/1 ms	
Hysteresis	<15%(Sr)	
Overload Trip Point	>120 mA	
Weld Field Immune	No	
Weld Spatter Resistant	No	
Body Length (mm)	78	

