
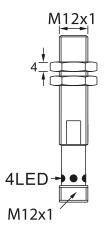
# Long Range Proximity Sensor



### **Dimensions**



Body Length (mm) 60 mm

Note: The product images shown may change over time as products are updated.

## Part Number

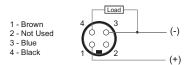
#### LCM1-1208P-ARU4

### Features

Inductive Proximity Sensors are used in a wide variety of manufacturing operations where a metal target needs to be sensed. HTM Sensors inductive proximity sensors have a Lifetime Warranty, a CSA or UL approval, and a huge inventory for sameday shipping. For tougher applications where the sensors need more range to stay out of harm's way, or to withstand high temperatures, weld spatter, chemical exposure, oil or other rough environments, HTM Sensors has the widest range of proximity sensors on the market.

### Connection

SENSORS





## **Technical Data**

Body Style	Cylindrical
Sensor Housing Material	Chrome Plated Brass
Sensor Face Material	PBT Plastic
Mounting Style	Shielded
Diameter	12 mm Threaded
Sensing Range:	8 mm Range
Output Type:	PNP Output
Output Function	Normally Open Output
Connection	4-Pin Connector
Connector Type	M12x1 Quick-Connect
Operating Voltage	10-30 VDC
Switching Frequency	400 Hz
Operating Temperature	-25 °C – +70 °C
Current Consumption	<10 mA
IP Rating:	IP67
EMC Rating	RFI>3V/m / EFT>1kV / ESD>4Kv (contact)
Shock Rating:	IEC 60497-5-2 Part 7.4.1&7.4.2
Ob ant Obrasilt Durate stand	
Short Circuit Protected	Yes
Short Circuit Protected Reverse Polarity Protected	Yes Yes
Reverse Polarity Protected	Yes
Reverse Polarity Protected Max Current	Yes 200 mA
Reverse Polarity Protected Max Current Leakage Current	Yes 200 mA
Reverse Polarity Protected Max Current Leakage Current Surge Current	Yes 200 mA <0.01 mA
Reverse Polarity Protected Max Current Leakage Current Surge Current Response Time	Yes 200 mA <0.01 mA - 0.5 ms/0.5 ms
Reverse Polarity Protected Max Current Leakage Current Surge Current Response Time Hysteresis	Yes 200 mA <0.01 mA - 0.5 ms/0.5 ms <15%(Sr)
Reverse Polarity Protected Max Current Leakage Current Surge Current Response Time Hysteresis Overload Trip Point	Yes 200 mA <0.01 mA - 0.5 ms/0.5 ms <15%(Sr) ≥220 mA
Reverse Polarity Protected Max Current Leakage Current Surge Current Response Time Hysteresis Overload Trip Point Weld Field Immune	Yes 200 mA <0.01 mA - 0.5 ms/0.5 ms <15%(Sr) ≥220 mA No

In the USA: 1889 Maryland Ave., Niagara Falls, NY 14305 In Canada: 3419 Mainway, Burlington, ON L7M 1A9 Toll Free: 1-800-644-1756 • Fax: 888-283-2127 service@htmsensors.com

### htmsensors.com